








'Involved Fatherhood: The Quiet Revolution'



Barbara Moore
PhD Student – Sociology
UCD







### Measuring Involved Fatherhood-GUI, 9 month-old cohort – Wave 1





## Critical Juncture: Contemporary Irish Society –

(Lunn & Fahey, 2011; Fine-Davis, 2011)

### Rapid and Dramatic Social Change:

Family Structure - Stability

**Gender Revolution** 

Decrease in 'breadwinner role'

Call to be 'nurturing fathers' – Involved

Maternal-centred 'norm' - research





## Fatherhood – Involvement Why is it important?

Influence on society (Coltrane, 2010)

ALOOF

INTIMATE





# The Quiet Revolution: Aims of Study

- Explore how father's are constructing 'involved' fatherhood.
- Explore
  - Attitudes
  - Practices
  - Levels of Involvement
  - Influences for Involvement Structural
    - Family
- Gender similarities Perspective



# The Quiet Revolution: Measuring Involvement (Pleck, 2010)

#### **Construct for Involved Fatherhood**

#### **Primary Components**

- Positive Engagement Activities
- Warmth-Responsiveness
- Control

**Auxilliary domains** 

- Social and Material Indirect Care
- Process responsibilities







# The Quiet Revolution: Measurement (2)

- Fathers' activities with children (Var. FC3 a-n)
- Levels of father involvement
- Relative engagement measures 'control' component
- Composite index measurements
  - Emotional Activities 'Warmth and responsiveness'
  - Practical Activities) 'Positive engagement
  - Educational Activities)Activities'



# The Quiet Revolution: Sample

- n = 8,375
- Gender
- Resident
- In a relationship: married (87%) partnership (13%)
- Completed 'Father's Questionnaire



## Characteristics of the fathers?

- Age: 16 60 + years. Mean = 35 years
- 91% Employed,
- 7% Unemployed,
- 1% 'home-duties', 1% retired/education
- 57% Rural 43% Urban



## Attitudes towards Fatherhood

| Fatherhood<br>Responsibilities              | Total Fathers | Overall Percentage of cohort |
|---|---------------|------------------------------|
| Showing love and affection to my child      | 7,858         | 94%                          |
| Making sure my child is safe and protected  | 6,358         | 76%                          |
| Making time to play with my child           | 4,132         | 49%                          |
| Taking care of my child financially         | 2,663         | 32%                          |
| Giving my child moral and ethical guidance  | 2,017         | 24%                          |
| Teaching my child and encouraging curiosity | 1,897         | 23%                          |

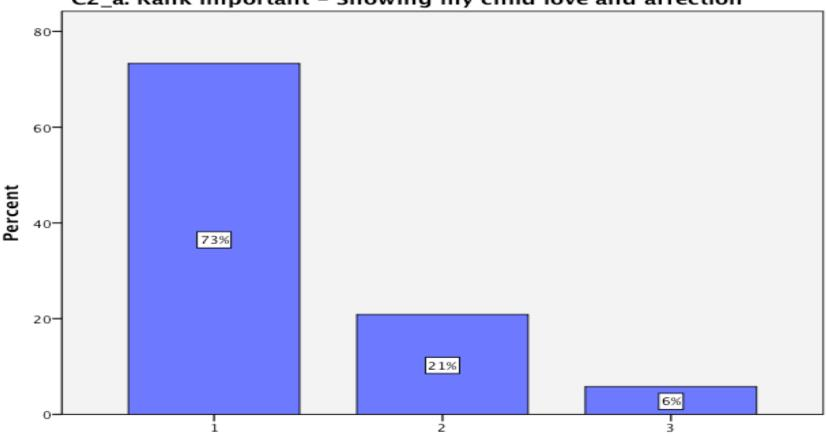


(GUI, Infant Cohort, 2010)



## The Quiet Revolution: Attitudes towards Fatherhood





C2\_a. Rank important - Showing my child love and affection






# Present at Birth of child

- 94% Present
- 3% Desire to attend, Missed Birth
- 3% Did not attend.

Coltrane (1996) Men felt being at the birth, important for bonding and future 'involvement'.





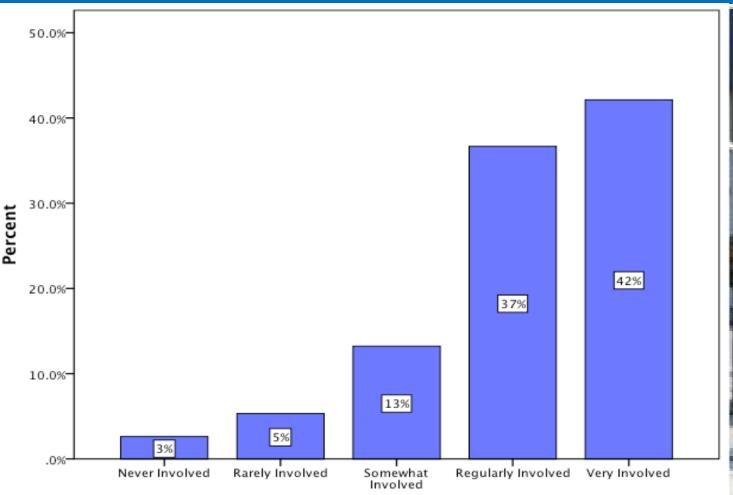


## Father Involvement: Daily Childcare Activities

| Levels of Father Involvement | Emotional<br>Activities | Practical<br>Activities | Educational<br>Activities |
|------------------------------|-------------------------|-------------------------|---------------------------|
| 'Very'                       | 42%                     | 18%                     | 19%                       |
| 'Regularly'                  | 37%                     | 28%                     | 24%                       |
| 'Somewhat'                   | 13%                     | 26%                     | 26%                       |
| 'Rarely'                     | 5%                      | 17%                     | 21%                       |
| 'Minimal'                    | 3%                      | 11%                     | 10%                       |
|                              | 100%                    | 100%                    | 100%                      |



## The Quiet Revolution: Warmth-Responsiveness

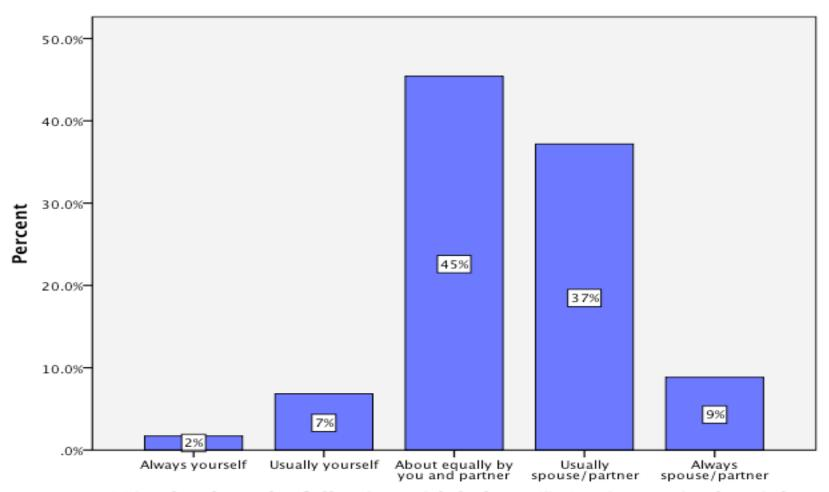


**Emotional Activities Index** 





## The Quiet Revolution: Tending to Baby at night

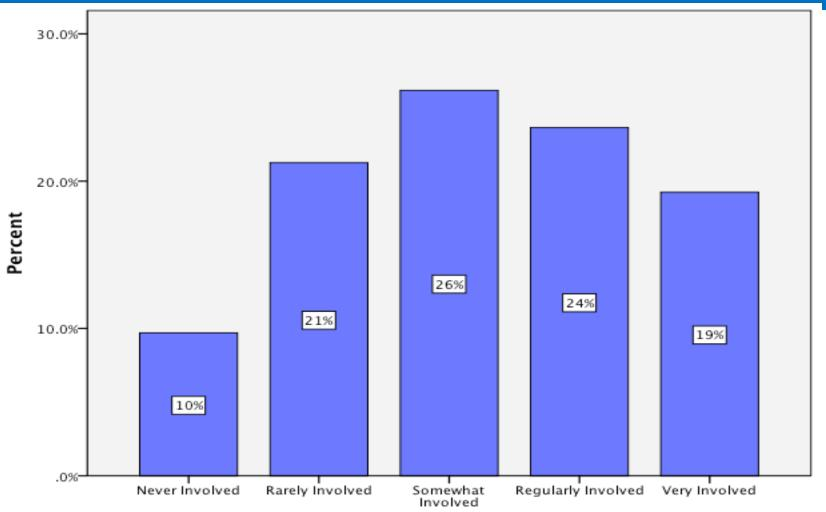


C3i. Who does the following with baby - (i) Getting up in the night to see to him / her





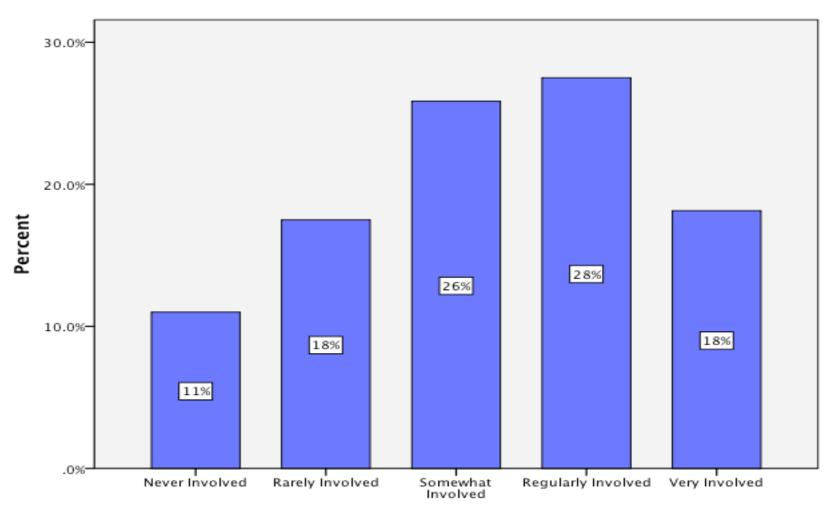
## The Quiet Revolution: Positive Engagement/Educational



**Educational Activities Index** 

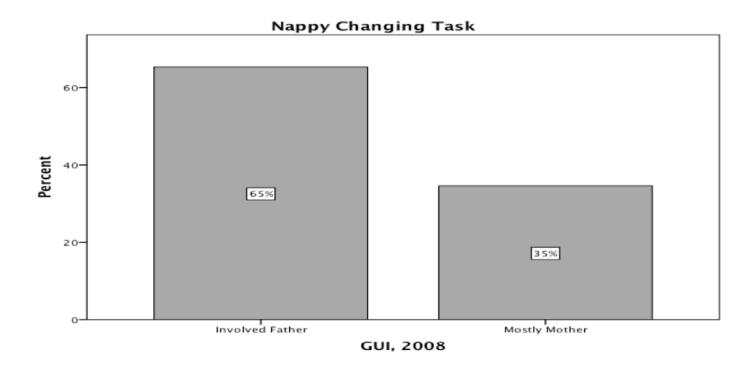


## The Quiet Revolution: Practical Activities



**Practical Activities Index** 







### Level of Involvement/ Sex of Baby

| Levels of Father Involvement | Emotional | Tasks | Practical | Tasks | Education al | Tasks |
|------------------------------|-----------|-------|-----------|-------|--------------|-------|
|                              |           |       | p. = .003 |       | p. = .03     |       |
|                              | Girl      | Boy   | Girl      | Boy   | Girl         | Boy   |
| Very/Regularly'              | 78%       | 79%   | 45%       | 46%   | 42%          | 44%   |
| 'Somewhat'                   | 13%       | 13%   | 25%       | 27%   | 25%          | 27%   |
| 'Minimally/Rarely'           | 9%        | 8%    | 30%       | 27%   | 30%          | 32%   |
|                              | 100%      | 100%  | 100%      | 100%  | 100%         | 100%  |





## The Quiet Revolution: Influences on Involvement

- Motivation: Attitudes, Identity, Ideology
- Socio-economic Class Middle Class
- Employment status Both parents
- Age of the parents, size of family.
- Kinship support: maternal/wider family (Coltrane, 1996, Pleck, 2012)



#### Practical Activities— Social Class

| Level of Father Involvement | Profess./m<br>anagerial | Non manual/<br>skilled<br>manual | Semi-<br>skilled/u<br>nskill<br>manual | All<br>other<br>employ<br>ment | No<br>class |
|-----------------------------|-------------------------|----------------------------------|--|--------------------------------|-------------|
|                             |                         |                                  |  |                                |             |
| 'Very/Regularly'            | 47%                     | 44%                              | 43%                                    | 32%                            | 46%         |
| 'Somewhat'                  | 26%                     | 27%                              | 25%                                    | 32%                            | 24%         |
| 'Rarely/Minimally'          | 27%                     | 29%                              | 32%                                    | 36%                            | 30%         |
| p. = .018                   | 100%                    | 100%                             | 100%                                   | 100%                           | 100%        |



### Practical Activities/ Age of Father

| Level of Father Involvement | 16-25<br>years | 26-35<br>years | 36-45<br>years | 46-60+<br>years |
|-----------------------------|----------------|----------------|----------------|-----------------|
| Very/Regularly              | 49%            | 44%            | 41%            | 42%             |
| Somewhat                    | 27%            | 26%            | 26%            | 29%             |
| Rarely/Minimal              | 24%            | 30%            | 33%            | 29%             |
|                             | 100%           | 100%           | 100%           | 100%            |



# Practical Activities/ Parental Employment

| Levels<br>Father<br>Involvement | Dual<br>Earner<br>Families | Dad<br>Unemploy<br>/<br>Mum Full<br>Time | Dad Full<br>Time/<br>Mum<br>Part<br>Time | Dad<br>Unemploy/<br>Mum Part<br>Time | Dad Full<br>Time/<br>Mum at<br>Home | Dad<br>Unemploy/<br>Mum at<br>Home |
|---------------------------------|----------------------------|--|--|--------------------------------------|-------------------------------------|------------------------------------|
| 'Very/Regular<br>ly'            | 58%                        | 73%                                      | 47%                                      | 69%                                  | 47%                                 | 64%                                |
| 'Somewhat'                      | 23%                        | 15%                                      | 28%                                      | 23%                                  | 26%                                 | 22%                                |
| 'Minimally/<br>Rarely'          | 19%                        | 12%                                      | 25%                                      | 8%                                   | 27%                                 | 14%                                |



# Size of Family and Employment

#### **Dual Earner Families**

```
• 1 Child/ Very/Regulary Involved = 62%
```

• 2 Children Very-Regularly Involved = 53%

#### Mum at home – Dad Employed

```
• 1 Child Very/Regularly Involved = 40%
```

• 2 Children Very/Regularly Involved = 36%



### Paternal Involvement/ Kinship support

| Level of Father Involvement | Positive Engagement - Practical Activities/ Regular contact with Grandparents | Warmth and Responsiveness/ Regular contact with Grandparents |  |
|-----------------------------|---|--|--|
|                             |   |  |  |
| Very/Regularly              | 46%   | 79%  |  |
| Somewhat                    | 26%   | 13%  |  |
| Minimal/Rarely              | 28%   | 8%   |  |
|                             |   |  |  |

p. value = .000



#### **Involved Fatherhood**





## The Quiet Revolution Conclusions

Attitudes – Men overwhelmingly have opted for a more nurturing/involved role as fathers.

Traditional 'Breadwinner model' has lost ground

Warmth and Responsiveness: 79% Fathers are 'Very/Regularly' involved in daily direct emotional care of their children.

Involvement for both Practical (46% - Very/Reg) and Educational Activities (43%), although, showing a 'stalled revolution' pattern, fathers engage at the same level for both types of tasks.



### Conclusions Cont.

- Observed that involvement levels increased with social class.
- Unemployed men showing high levels of involvement in their children's lives even when wives are at home.
- Levels of involvement decrease in larger families
- Unobservable influences unknown.
- Family life is a dynamic and fluid space, for fathers to be involved with their children, and challenge the gender specialisation of childcare, for the benefit of all members and society (Lamb, 2010; Coltrane, 2010)